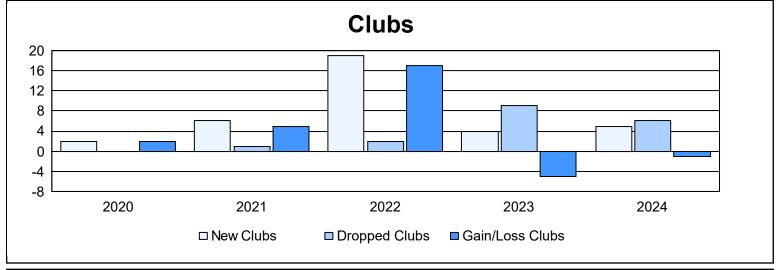
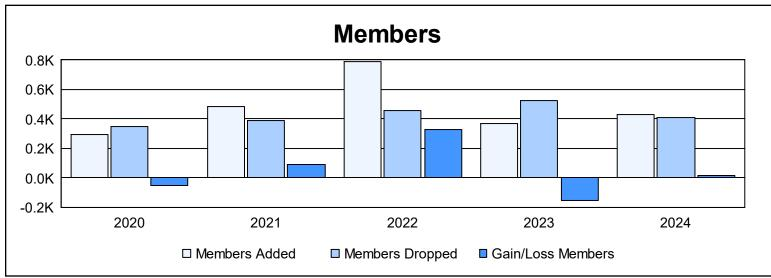
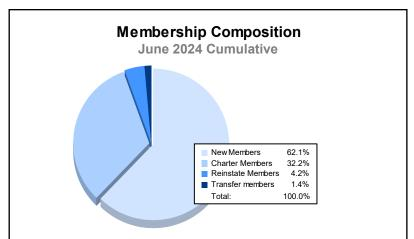
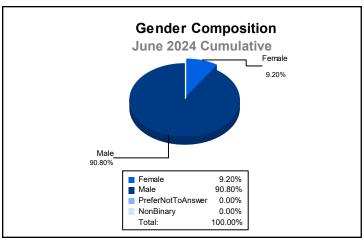
District 324 I As of June 2024 Cumulative

Year	New Clubs	Dropped Clubs	Gain/ Loss Clubs	New Members	Charter Members	Reinstate Members	Transfer Members	Total Member Added	Total Members Dropped	Gain/ Loss Members
2019-2020	2	0	2	238	43	11	4	296	349	-53
2020-2021	6	1	5	290	172	15	4	481	391	90
2021-2022	19	2	17	300	443	34	10	787	460	327
2022-2023	4	9	-5	215	120	31	6	372	523	-151
2023-2024	5	6	-1	266	138	18	6	428	409	19
Average	7	4	4	262	183	22	6	473	426	46









MBR0065 Page 2 of 2 8/14/2024 5:24:55PM